

## **GRM – Upload Intention to Submit Service Request**

## **Intention to Submit Upload Important Notes**

- All documents are required to be uploaded as part of one service request. Only PDF files can be uploaded.
- If other files are to be uploaded, contact your Faculty Office (Masters Students) or the DDB office (Doctoral Students).
- Thesis/Dissertation and Abstract documents must be named according to a standard convention.
- You must create a new Service Request if the original has been rejected.
- Refer to the following <u>Student Help Document</u> as a guideline before submitting your Intention to Submit.

## **File Naming Conventions**

- Thesis (Uppercase 'T')
- Abstract-Open (Uppercase 'A' and Uppercase 'O')
- Abstract-Restricted (Uppercase 'A' and Uppercase 'R')

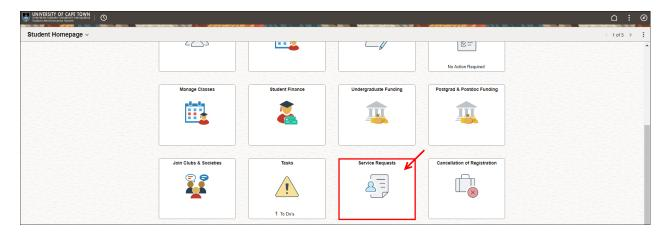
Do not add any additional wording to the label of the document. E.g. Document 1

## Uploading your Intention to Submit

• Login to the PeopleSoft Student Administration Self Service:

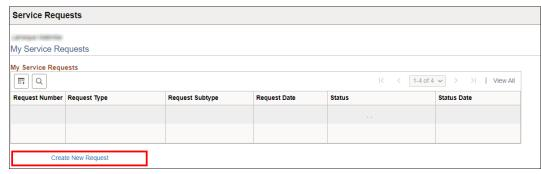


- Enter your user ID/Student number in upper case in the User ID field. E.g., XXXYYY001
- Enter your UCT password into the **Password** field.
- Select the Sign In button

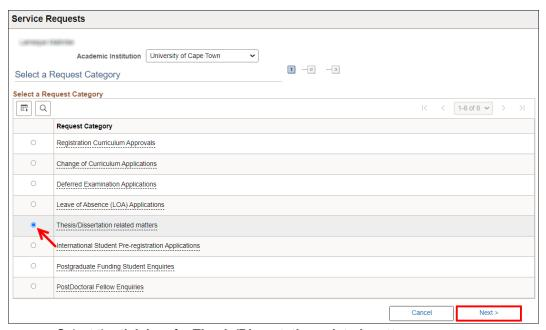


Select the Service Requests tile on the Student Homepage

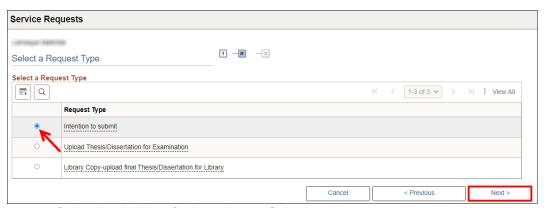




Click the Create New Request button.



- Select the tick box for Thesis/Dissertation related matters.
- Click the Next button once the tick box has been selected.

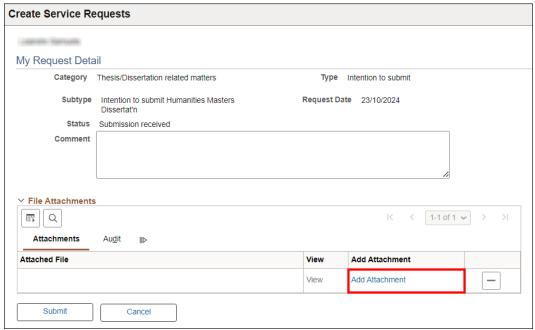


- Select the tick box for Intention to Submit.
- Click the Next button once the tick box has been selected.

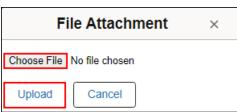




- Select the tick box for Intention to submit ... Dissertation
- Click the Next button once the tick box has been selected.

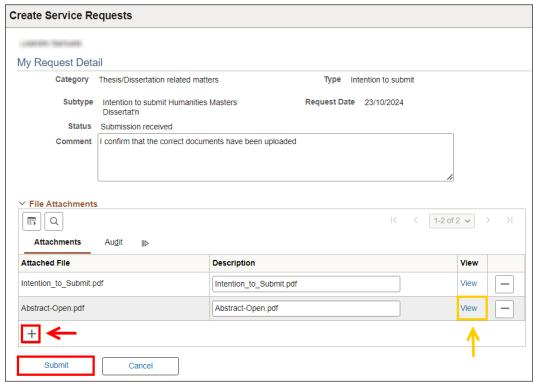


• Click the Add Attachment button to upload your Intention to Submit form.

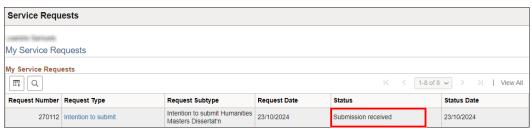


- Click the Choose File button to locate the file/document.
- Click the Upload button once the file/document has been selected.





- Click on the + button and upload your Intention to Submit form.
- Click on the + button and upload your OpenUCT suppression form (if applicable).
- Click on the + button and upload your Thesis/Dissertation and your Abstract-Restricted (if applicable).
- Click the View button to review the attached documents.
- Add a comment to the Comment Section confirming that you uploaded all the required documents. (E.g. "Attached are the required forms/documents for my Intention to Submit.").
- Click the Submit button.



- The Status column will indicate Submission Received, which means that you have successfully
  created your Intention to Submit Service Request and a notification has been sent to the relevant
  Postgraduate Faculty or Doctoral Degrees Board (DDB) staff member.
- Once your Thesis/Dissertation has been processed, you will receive an email notification from your Faculty or the DDB office.